

www.foantisemitism.org

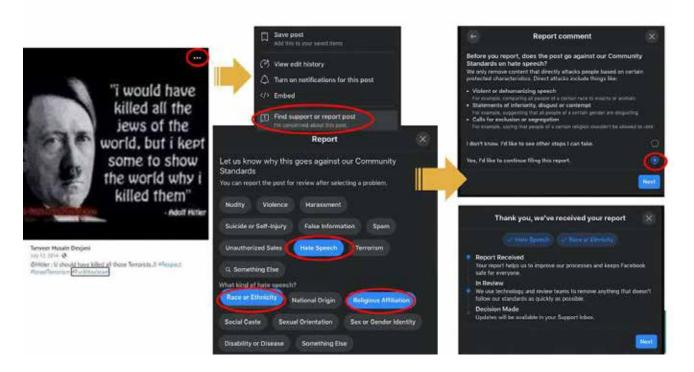
FOA'S CONTENT REPORTING GUIDE

This guide will walk you through reporting content on five platforms.

FACEBOOK



- 1. Go to the post you want to report
- 2. Click more ••• in the top right corner of the post
- 3. Click Find support or report post
- 4. Click the option that best describes how this post goes against Facebook's community standards
- 5. In the case of antisemitic content, choose 'Hate Speech' => 'Race or Ethnicity' and/or 'Religious affilliation'
- 6. Click Next
- 7. Choose 'Yes, I'd like to continue filing this report'
- 8. Click Done

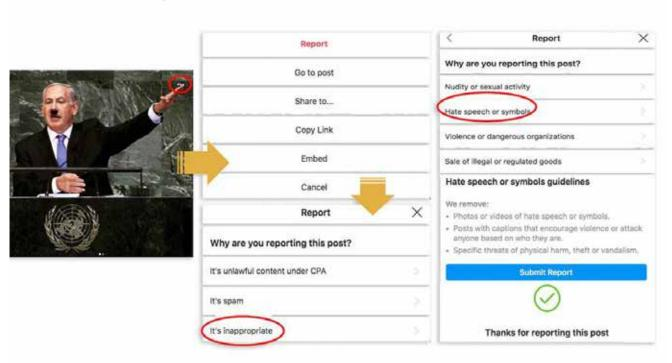




INSTAGRAM



- 1. Tap ••• (iPhone) or (Android) above the post
- 2. Tap Report
- 3. Follow the on-screen instructions. In case of hate speech, choose: 'It's inappropriate' => 'Hate speech or symbols'
- 4. Click Submit Report



FZZA FIGHTING ONLINE ANTISEMITISM

TIKTOK



- 1. Go to the video
- 2. Tap **Share**
- 3. Select **Report** and follow the instructions provided. In case of hate speech, choose: 'Hate speech', describe the post shortly.

 For example: 'This video calls to kill Jews and shows the burning of the Israeli flag'
- 4. Click Submit

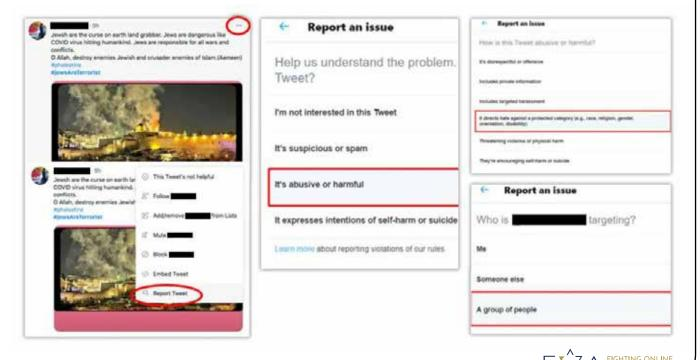






- 1. Go to the video
- 2. Tap Share
- 3. Select **Report** and follow the instructions provided. In case of hate speech, choose: 'Hate speech', describe the post shortly.

 For example: 'This video calls to kill Jews and shows the burning of the Israeli flag'
- 4. Click Submit

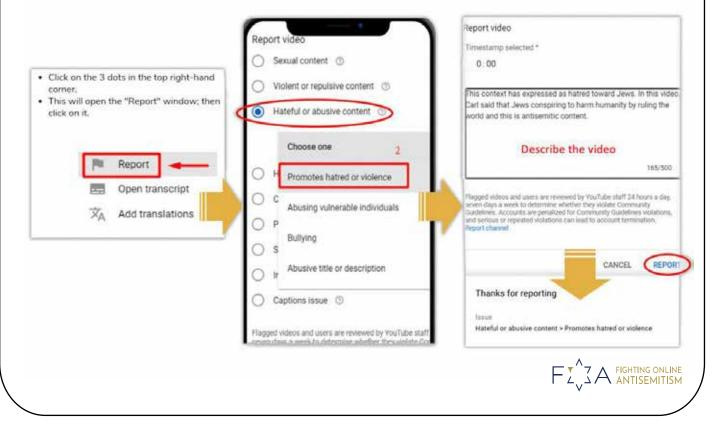


YOUTUBE



- 1. Below the player for the video you want to report, click ••• More
- 2. In the drop-down menu, choose **Report**
- 3. Select the reason that best fits the violation in the video.

 Choose 'Hateful or abusive content' => 'Promotes hatred or violence'
- 4. Provide additional details that may help the YouTube review team make their decision, including timestamps or descriptions of the violation. For example: "This video expresses hatred against Jews and antisemitism. In the video, it is said that Jews are secretly ruling the world and conspiring to harm humanity"
- 5. Click Report





Reporting antisemitic content on social media is simple and anonymous. The person or account you report will not be notified of your identity. To report directly to FOA, visit **www.foantisemitism.org** and click 'Report Hate' in the top right corner.